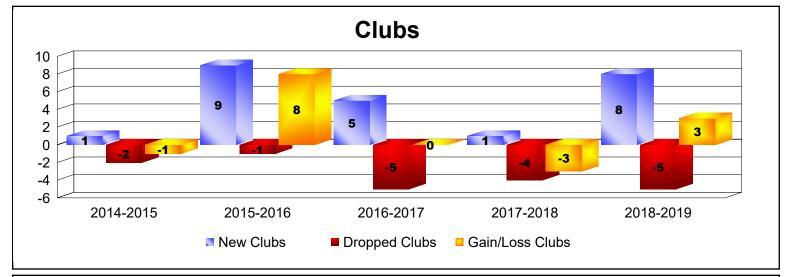
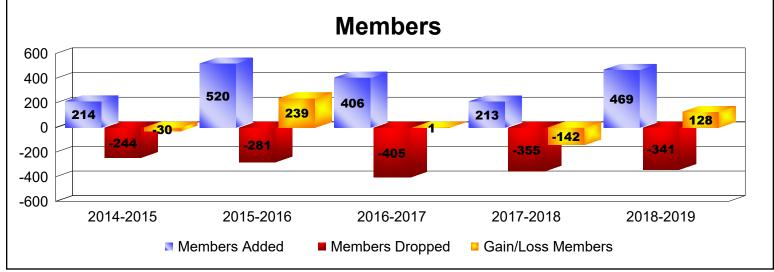
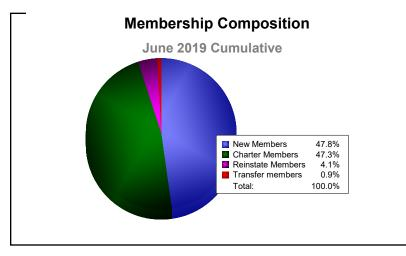
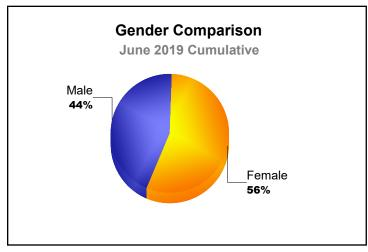
District G 1 As of June 2019 Cumulative

Year	New Clubs	Dropped Clubs	Gain/ Loss Clubs	New Members	Charter Members	Reinstate Members	Transfer Members	Total Member Added	Total Members Dropped	Gain/ Loss Members
2014-2015	1	-2	-1	164	45	4	1	214	-244	-30
2015-2016	9	-1	8	271	236	7	6	520	-281	239
2016-2017	5	-5	0	247	146	7	6	406	-405	1
2017-2018	1	-4	-3	163	27	19	4	213	-355	-142
2018-2019	8	-5	3	224	222	19	4	469	-341	128
Average	5	-3	1	214	135	11	4	364	-325	39









MBR0065 Page 1 of 1 10/23/2019 1:29:18PM